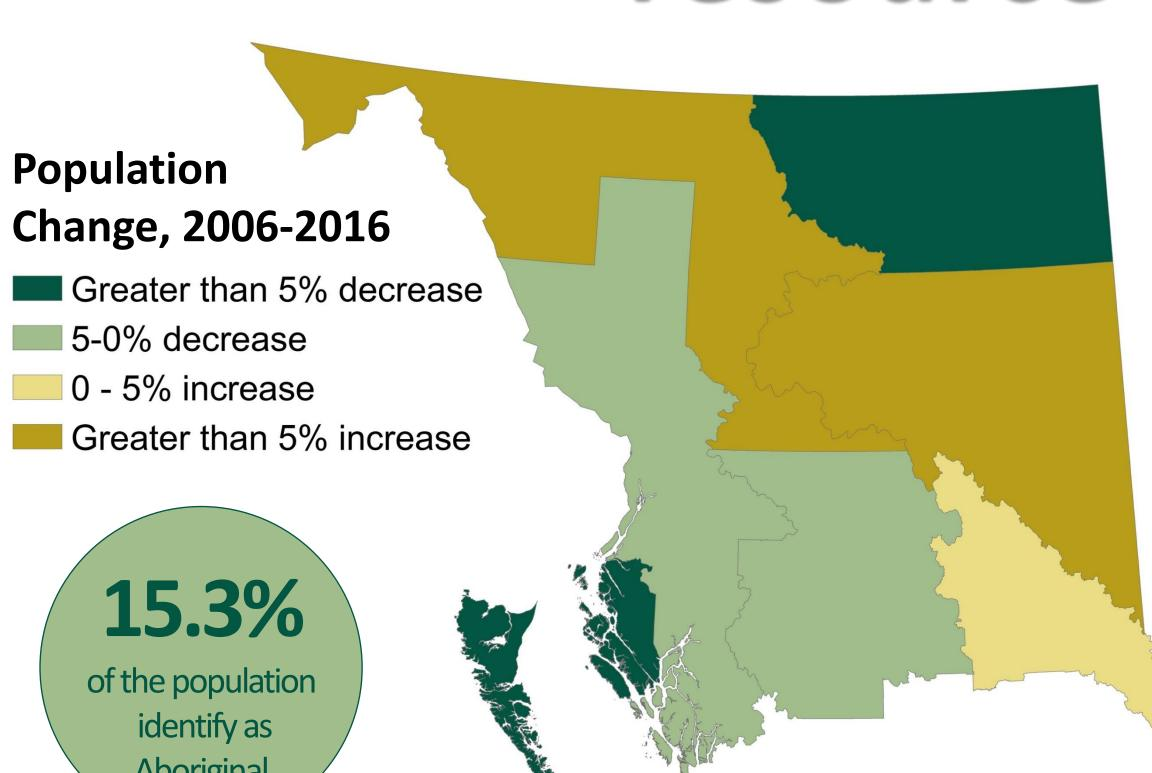
Visualizing cumulative environmental, community, and health impacts of resource development, Peace River Regional District, 2017



Cumulative impacts are the combined past, present, and future effects of multiple forms of natural resource development.

Cumulative impacts can influence environments, ecosystems, landscapes, and non-human species....

(2)

100000

40000

20000



The regional district boundaries overlap with the unceded traditional territories of 7 First Nations including: Blueberry River First Nations, Doig River First Nation, Halfway River First Nation, Kwadacha First Nation, Saulteau First Nations, Tsay Keh Dene Band, West Moberly First Nations. It is covered by Treaty 8 land, an agreement of peace, coexistence and sharing signed June 21,

Current Land Use, Peace River Region

Towns First Nation(s) Community Transmission line

Roads

Regional District Boundary Waterbodies

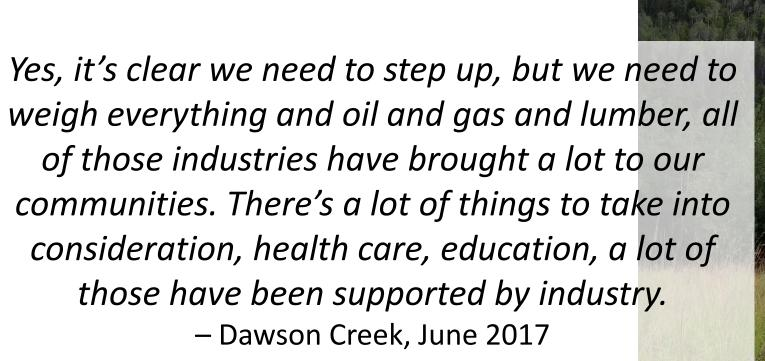
Oil & gas infrastructure Forestry cutblocks Parks and protected areas

Intact forest 2016

communities develop socially,

...how

culturally, and economically...



Health Characteristics in the Northeast Health **Service Delivery Area 2015-16**

Very good/excellent perceived health Over-weight or obese

Current daily smoker Heavy

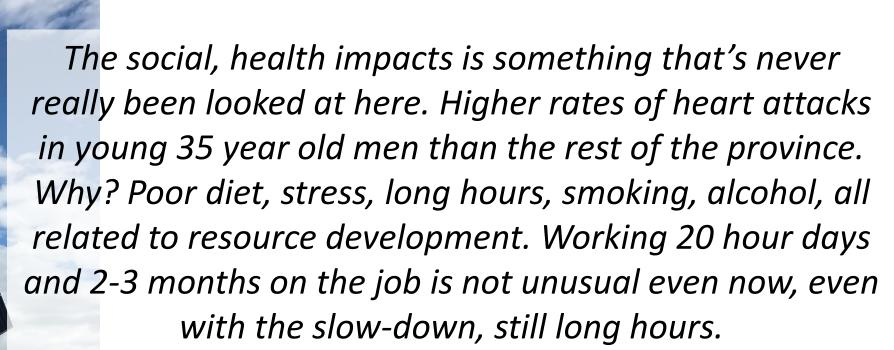
Drinking Consuming fruit/veg

>5 times daily Has regular healthcare provider

...and can leave lasting legacies for human health outcomes and access to health services.

Activity Footprint

Peace River RD



-Fort St. John, June 2017

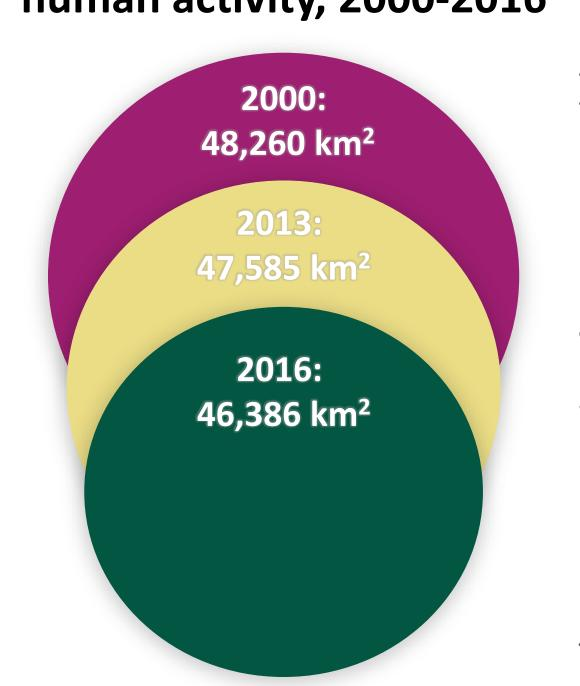
Some of this stuff is hard to notice. If I couldn't remember back 70 years and remember the way the lakes were, it would be hard to notice. There are not many people who remember

these changes. -Chetwynd, June 2017

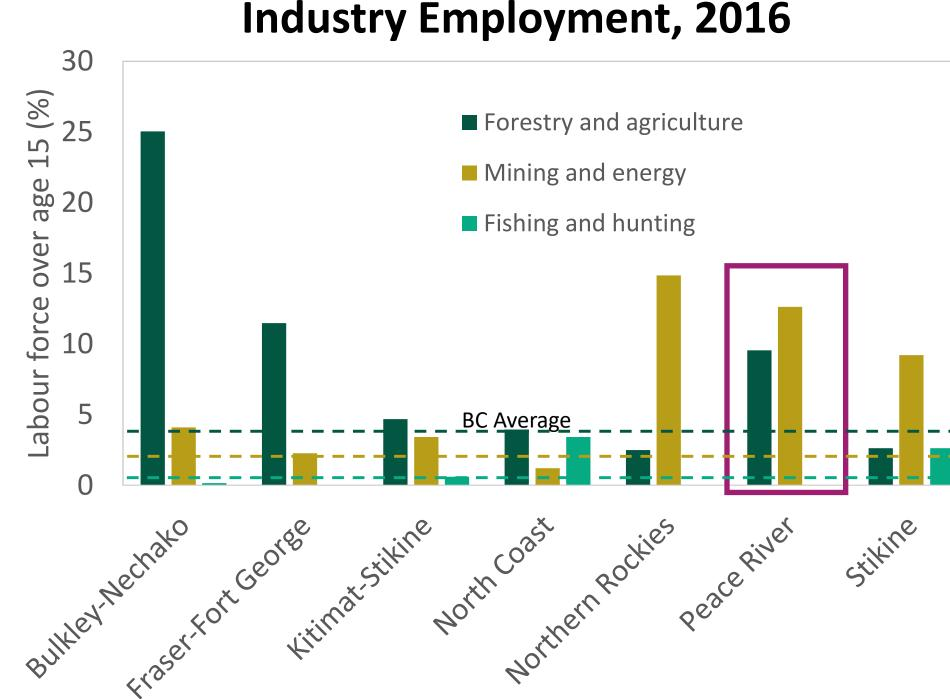
How do we make better land-use decisions? Well we have to plan

for them and we have to engage the communities in making those plans, and then we have to follow through on them regardless of political changes. -Chetwynd, June 2017

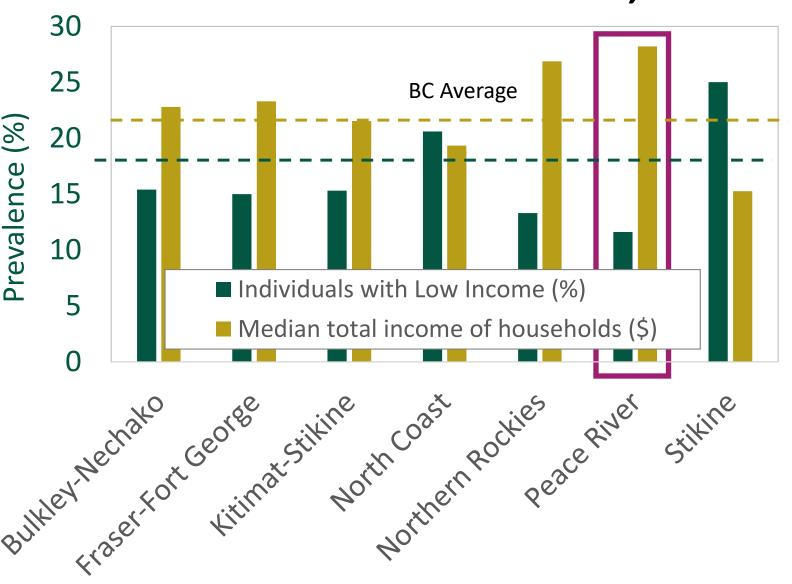
Forest area undisturbed by human activity, 2000-2016



Industry Employment, 2016



Median and Low Income, 2016



73.1%

Population in the Northeast health service region with a strong or very strong sense of belonging to a local community

CIRC