Community Economic Benefit: The Upside of an Aging Population

Greg Halseth¹

Marleen Morris²

¹Community Development Institute, UNBC

²Marleen Morris & Associates

UBCM – September 26, 2011

Outline

- Population Aging Trends
- Characteristics of an Aging Population
- Seniors' Spending Patterns
- Case Studies
- Retaining and Attracting Seniors

Population Aging Trends

Population Aging Trends

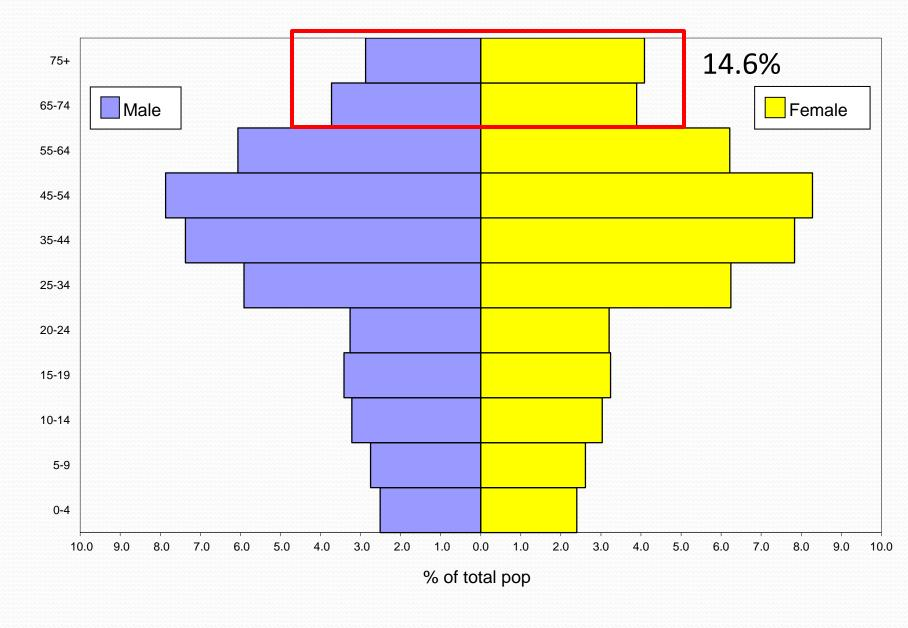
General

- Lower birth rates / longer life spans
- Aging 'Baby Boom' population

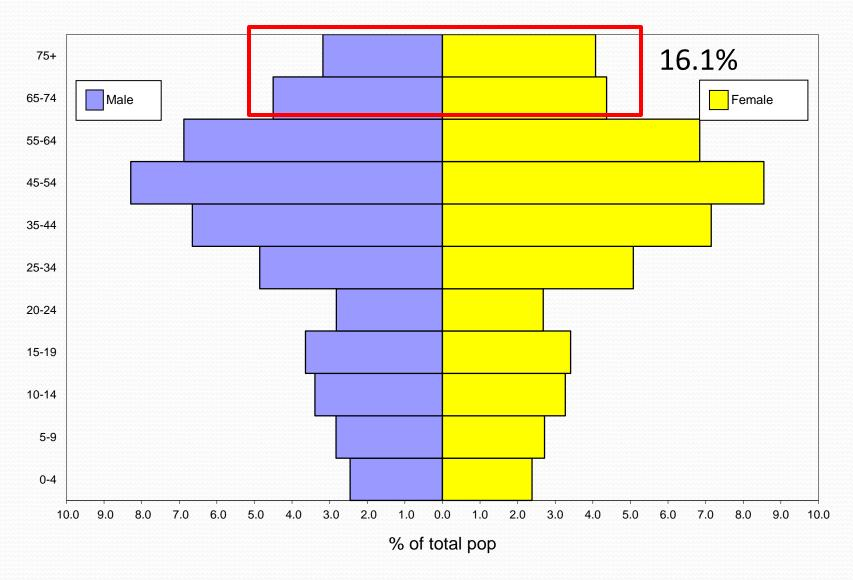
Small Towns

- Aging workforce
- Out-migration of young families
- 'Resource Frontier Aging'

British Columbia - 2006



Non-Metro British Columbia - 2006



BC Projection

- 2006
 18% of BC over age 64
- 2011 19.5% of BC over age 64 (BC Stats Est.)
- 2021 24.3% of BC over age 64 (BC Stats Est.)
- 2031 29.6% of BC over age 64 (BC Stats Est.)

Characteristics of Seniors

Characteristics of Seniors I

Housing

- 80% of seniors own their home
- 24.9% require minor repairs
- 7.4% require major repairs

Characteristics of Seniors II

Median Household Income

| Household Type | <u>2000</u> | <u>2005</u> | % Change |
|--|-------------|-------------|----------|
| Single Senior Households | 19,990 | 22,258 | 11.3 |
| Two or More in Household over 65 Years | 48,032 | 52,302 | 8.9 |

Spending Patterns for Seniors

Spending Patterns for Seniors

- Key: spending levels remain consistent after entering retirement
 - Top income groups increase spending 7-18%
 - Changes in the mix of consumption
 - More on housing, property maintenance, & health care

Comparing Consumption: BC Seniors

- Young Seniors spend more on:
 - Shelter, household operation/equipment, clothing, personal care, recreation, tobacco/alcohol
- Middle-Aged Seniors spend more on:
 - Transportation & health care
- Consumption declines for Older Seniors

Top Spending Categories in BC

Urban Seniors

- 1. Shelter
- 2. Transportation
- 3. Food
- 4. Health Care
- 5. Recreation
- 6. Household Operation *

Rural Seniors

- 1. Shelter
- 2. Transportation
- 3. Food
- 4. Household Operation *
- 5. Health Care
- 6. Recreation

Mean Expenditures

| Total | Ex | pei | ndi | itu | res |
|-------|------------|---------|-----|----------|-----------|
| | iaaaaaaaaa | 4444444 | | 44444444 | 444444444 |

| Hr | Itick | 1 0 | liim | hin |
|----------|-------|-----|-------|-----|
| DII | 11131 | | IUIII | via |
| iaaaaaaa | | | | |

| 100,000 or more | 44,594.03 |
|-----------------|-----------|
|-----------------|-----------|

Less than 100,000 34,819.54

Rural 33,282.79

Canada

| 100,000 or more | 44,893.05 |
|-----------------|-----------|
|-----------------|-----------|

Less than 100,000 36,600.15

Rural 32,962.01

Case Studies

Case Study: Tumbler Ridge I

- Coal mining town in NE BC
 - established in 1983
- Growing seniors' population
 - 1986: 15 seniors
 - 2006: 280 seniors
- Aging workforce (45 years+)
 - 1986: 10.7%
 - 2006: 46.7%

Case Study: Tumbler Ridge II

- Tumbler Ridge Task Force on Seniors' Needs
 - Needs assessment / strategic plan in 2008
 - Seniors' needs coordinator hired
 - 12 seniors' housing units built (with BC Housing)
 - Seniors' drop-in centre opened

Case Study: Tumbler Ridge III

- TR Cares
 - Partnership with NHA to provide transportation to regional centres
- Measuring Up the North project
 - Partnership with Northern Lights College to provide seniors' education
 - Improved accessibility
 - Sidewalks
 - Stores
 - Community trail networks
 - Prioritized snow removal

Case Study: Saanich

Seniors Population

| Age/Year | 1986 | 2006 |
|-------------|-------|--------|
| 65-74 years | 1,905 | 8,805 |
| 75+ years | 860 | 10,330 |
| Total | 2,765 | 19,135 |

Case Study: Saanich

- Creating an age-friendly community
 - Made Saanich Adaptable Housing regulations mandatory for apartments
 - Completed improvements to sidewalks and bus stops
 - Provided funding & support to the Saanich Volunteer
 Society to operate a seniors volunteer program
 - Completed the Centennial Trails Project
 - Located municipal election polling stations in seniors residential complexes

Case Study: Lumby

Seniors Population

| Age/Year | 1986 | 2006 |
|-------------|------|------|
| 65-74 years | 80 | 165 |
| 75+ years | 50 | 100 |
| Total | 130 | 265 |

Case Study: Lumby

- Creating an age-friendly community
 - Created a community garden across from the seniors' centre
 - Constructed 16 units of affordable independent seniors housing
 - Developed walking paths and seniors' recreation programs
 - Compact community design
 - Seniors housing, complex care facility, seniors' centre, community centre, curling rink, swimming pool, and arena are in a four square block area
 - Retail and health facilities are located downtown

Other Examples

- Alert Bay
 - Purchased an accessible van in partnership with 'Namgis First Nation and neighbouring communities
- Revelstoke
 - Expanded the bench dedication program & focused on areas with seniors services
- Port Hardy
 - Provided free seniors transportation to key community meetings/events
- Sechelt
 - Offered educational workshops on accessibility design for local builders, planners, & engineers

- Key principles for creating an age-friendly community (WHO):
 - Outdoor spaces and buildings
 - Transportation
 - Housing
 - Respect and social inclusion
 - Social participation
 - Communication and information
 - Civic participation and employment opportunities
 - Community support and health services

- Principles for creating an age-friendly business (BC Gov't):
 - Safety
 - Comfort
 - Visibility and clarity
 - Respect

- Creating an age-friendly business:
 - Sheltered pick-up and drop-off areas
 - Scooter parking
 - Automatic entrance doors
 - Seating in all areas
 - Service counters have a place to hook a cane and rest bags
 - Large print signage
 - Products for smaller households, incomes, and appetites

- Creating an age-friendly business
 - Home delivery and set-up services
 - Magnifying or reading glasses
 - Telephones answered by a 'live' person
 - Staff speak slowly and clearly when dealing with older persons
 - Available private areas to discuss personal issues
 - Emergency planning / training includes evacuation of elderly and disabled

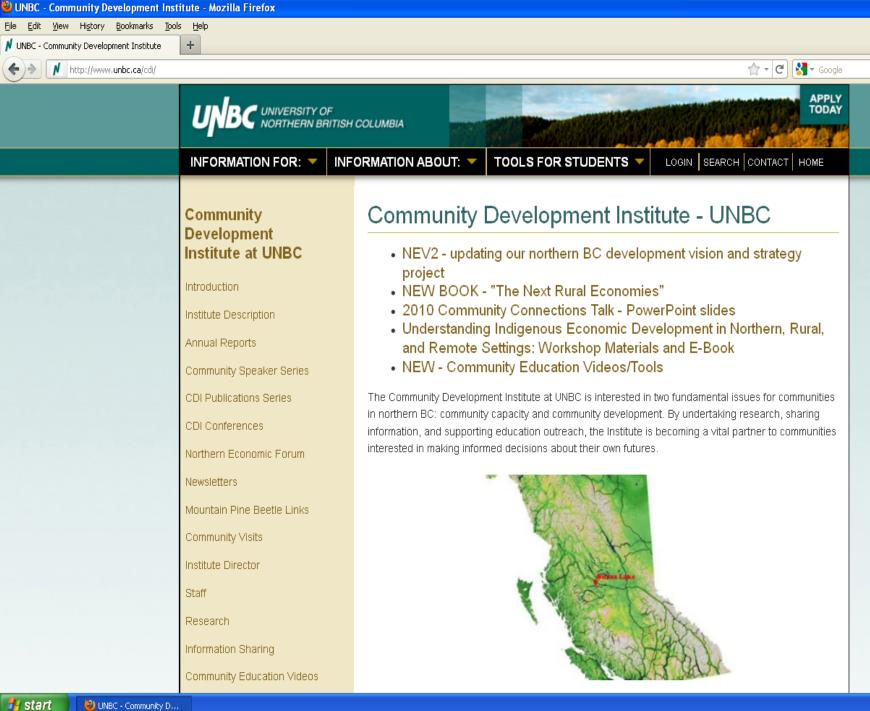
Community Summary

Populating Aging

- Already happening
- Will accelerate

Response

- Already well experienced in service costs & economic benefits
- Lots of creative examples across US / Canada
- 'We know how to do this'



UNBC Community Development Institute

3333 University Way

Prince George, BC, Canada V2N 4Z9

http://www.unbc.ca/cdi



Marleen Morris & Associates 3566 West 8th Avenue Vancouver, BC V6R 1Y7 http://www.mmassociates.ca